
## 

How to run a laundry machine

**BEFORE** WASHING

Sort your laundry into relevant wash loads. (whites, colors, delicates)









Remove accessories from your clothes.

Turn the clothing inside out; pre-treating stains



Every day, large amounts of water & energy are wasted due to unnecessary laundry washing.

Help save resources by avoiding unnecessary laundry washing!

## WASHING

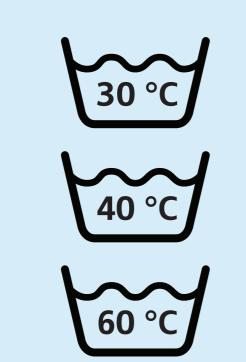
Load the washing machine to the indicated capacity. Note the load capacity for delicates and wool may differ.



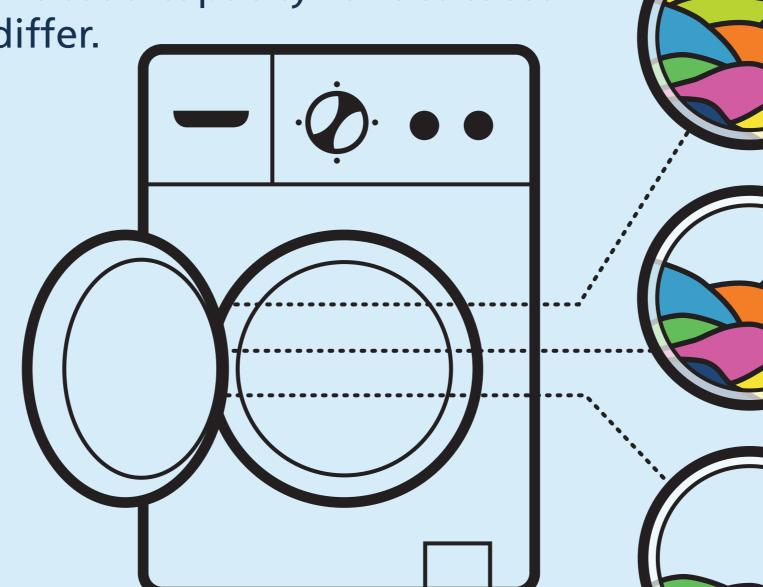
Check the detergent's label for proper dosing.

Dose detergent according to soil level and water hardness.





Choose washing and temperature settings according to textile care instructions and soil levels.








**Medium Load** Fill the laundry up to about 1/2 full.

**Extra-large Load** 

can tumble freely.

Fill the laundry almost

full, but make sure clothes



Do not use over 60 °C for whites and colors.

40 °C or lower is sufficient. Select as low temperature as possible.

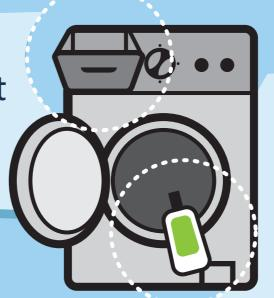
## **AFTER**



Use the highest spin setting when drying in a tumbler.

Remove and dry the laundry immediately after the wash cycle is complete.

Always leave the detergent drawer open after use



To sanitize your washing machine, wash once per month at 60 °C; using a combination of bleach and detergent.



Permission is granted to copy the "Best Practice Tips" free of charge as long as they are used complete and unchanged, although credit is requested to IFHE (PC Household Technology & Sustainability). If modifications are intended, permission may be requested at office@ifhe.org. To download our full Best Practice Posters, please visit the "Best Practice" section at www.ifhe.org.



